

Fixture Type

ZXG16/ZXG16-SOi

In-grade . ZXG Series

Product Features

- Brass in-grade fixture with superior corrosion resistance.
- ETL outdoor wet location listed. IP67 standard.
- Built-in optic accessory holder.
- Easy-Lock Aiming Mechanism allows 360° Horizontal and 30° vertical adjustability.
- US patented integral SORAA® heat sink.







Integral SORAA® Heat Sink: Us patented Thermobuster™ provides extra heat dissipation that reduces the lamp junction temperature by 77°F(25°C). Enables even the highest wattage SORAA® lamps to be used in an enclosed fixture without sacrificing its performace or life expectancy.





Specification

Materials:

Housing: Die-cast brass.

Lamp holder and Aiming Assembly: Machined from billet 6061-T6 corrosion resistant aluminum. Hardware: 304 stainless steel hardware.

Light Source: MR16 Halogen lamp or MR16 SORAA® LED lamp. Please refer to <u>SORAA MR16 GU5-3</u> for lamp selection.

Voltage: 12V AC/DC. Requires remote step down transformer.

Wattage: Max. 9W for SORAA MR16 lamp with Thermobuster. Max. 50W for halogen MR16 without Thermobuster.

Lamp Base/Socket: Standard bi-pin socket for GU5.3/G4/GX5.3/GY6.35/GZ4.

Dimmability: MLV or ELV. Please refer to website for SORAA® MR16 dimmer compatibility. <u>SORAA MR16 dimmer compatibility</u>.

Finish: Standard is natural brass. Also available in nickel plating (NP), or BLACK OXIDE(BKO) on top bezels.

Optical Accessories: Accepts up to 3 accessory pieces (hexcel louver, optical lenses, dichroic color filters, etc.). Secured in place with metal snap ring.

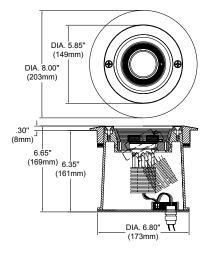
Ordering Guide

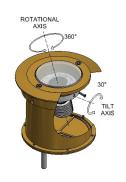
EXAMPLE: ZXG16-SOi - 00917 - 12V - NBR - LVR - GC

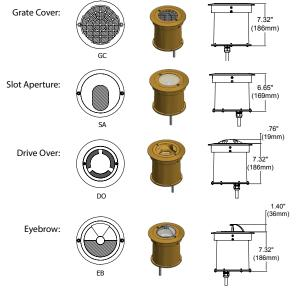
SERIES OPTIONAL LAMP V		VOLTAGE	FINISH	OPTIONAL SELECT UP TO 3 OPTIONAL OPTIC ACCESSORIES ACCESSORIES		S	
	_	- 12V	-	-	_		
ZXG16 HALOGEN			Standard NBR Natural Brass Premium	OSL Overall Spread Lens "Accessorie LSL Linear Spread Lens "Accessorie		ge 2 for quick reference, or ories" link for detailed specification	
ZXG16-SOi SORAA®	(5 DIGIT SORAA CAT. I	NO*)	NP Nickel Plated BKO Black Oxide	SOL Solite Soft DF Dichroic Fi			
*SORAA® Lamp Selection : SORAA MR16 GU5-3	Remote Step Down Transformer (Optional). See "Accessories" link for detailed specification.						
<u>5010.000 1000 5</u>	Model		Wattage(VA)	Primary Voltage(VAC)	Secondary Volt(VAC)	Dimming Method	Characters
	TXM	_	20 40 60 100 150 300	120 or 277	12	MLV	Outdoor, Wall Mount, Compact
	TXS		150 300 600	120	Multi-tap of 12, 13, 14, 15 VAC	MLV	Outdoor, Wall mount, Stainless Steel Casel
	IGT		50(120V only) 100 300 600	120 or 277	12	MLV	In-grade
	TXE		60	120, 230, or 277	12	ELV	Needs Enclosure, 6ft working distance
Due alice to Due code							

Product Drawings

 $\hbox{NOTE:}\quad \hbox{Specification and dimensions subject to change without notice.}$









Photometry & Energy Data

All SORAA® MR16 GU5.3 base lamps can be used in this fixture. Please refer to SORAA® website: <u>SORAA MR16 GU5-3</u>

Accessories

Grate Cover:





Fixture With GC

Slot Aperture:





Fixture With SA

SA

Drive Over:





Fixture With DO

DO

Eyebrow:





Fixture With EB

FB

Outer Sleeve:





Fixture With OS

OS

Notes