

Fixture Type

ZX16-H-SOi-JB/ZX16-H-GU10-SOi-JB









Product Features

- Suspension/pendant fixture for landscape and architectural application.
- ETL outdoor wet location listed. IP65 standard.
- Machined from solid billet 6061-T6 corrosion resistant aluminum.
- Perforated hood with random hole pattern.
- US patented integral SORAA® heat sink.
- 12V with GU5.3 socket, or 120V/230V with GU10 socket.

Integral SORAA® Heat Sink: US patented Thermobuster™ provides extra heat dissipation that reduces the lamp junction temperature by 77°F(25°C). Enables even the highest wattage SORAA® lamps to be used in an enclosed fixture without sacrificing its performace or life expectancy





Specification

Materials: Machined from billet 6061-T6 corrosion resistant aluminum with 304 stainless steel hardware. Available in 304/316 stainless steel or 360 brass upon request.

Fixture Weight: 2lbs.

12V-MR16 SORAA® LED lamp. Please refer to <u>SORAA MR16</u> GU5-3 for lamp selection.

Line Voltage--MR16 GU10 SORAA® LED lamp. Please refer to SORAA MR16 GU10 for lamp selection.

Voltage: 12V, 120 or 230V AC.

Wattage: Max. 9W for SORAA MR16 lamp with Thermobuster.

Lamp Base/Socket: 12V with GU5.3 socket, or 120V/230V with porcelain GU10 twist-lock socket.

12V with MLV or ELV dimming. Please refer to website for SORAA® MR16 dimmer compatibility. SORAA MR16 dimmer compatibility.

Line voltage is with PHASE dimming, Please refer to website for SORAA® MR16 dimmer compatibility. SORAA GU10 dimmer

Finish: Polyester powder coat on all aluminum materials with RoHS compliant procedures. Anodized finish is available. Stainless steel and brass models are provided with brushed

Optical Accessories: Dichroic color filters. Secured in place with metal snap ring.

Mounting Method: Mount cable on tree branches or beam using screw-mount-cable ties, or attach to a canopy plate, box for pendant application. Standard fixture comes with 5' 18/2 SJTW power cable.

Ordering Guide

EXAMPLE: ZX16-H-GU10-SOi-JB -120V - 01109 - BK - DF - CM5 ZX16-H-SOi-JB -12V - 00917 - BK - DF - CB5.1

SERIES	MATERIAL	VOLTAGE	OPTIONAL LAMP	FINISH	OPTIONAL OPTIC ACCESSORIES	OPTIONAL MOUNTING ACCESSORIES
ZX16-H-SOi-JB SORAA*	BLANK Aluminum(Standard) NBR Natural Brass NSS Natural Stainless Steel CU Natural Copper		ONONE XXXXX SORAA* LAMP CODE (5 DIGIT SORAA CAT. NO*) SORAA MR16 GUS-3	Standard BK Black Powder Coat BZ Bronze Powder Coat WT White Powder Coat Premium	DF Dichroic Filter	See page 2 for quick reference, or "Accessories". link for detailed specification.
ZX16-H-GU10-SOi-JB SORAA*		120V 230V	XXXXX SORAA* LAMP CODE (5 DIGIT SORAA CAT. NO*) SORAA MR16 GU10	ABK Anodized Black ACL Anodized Clear CC Custom Powder Coat		

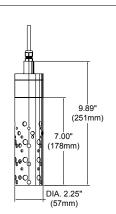
ZX16-H-GU10-SOi-JB

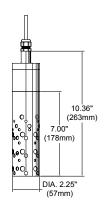
Remote Step Down Transformer for 12V fixture(Optional). See "Accessories" link for detailed specification.

Model	Wattage(VA)	Primary Voltage(VAC)	Secondary Volt(VAC)	Dimming Method	Characters
	-	_			
TXM	20 40 60 100 150 300	120 or 277	12	MLV	Outdoor, Wall Mount, Compact
TXS	150 300 600	120	Multi-tap of 12, 13, 14, 15 VAC	MLV	Outdoor, Wall mount, Stainless Steel Case
IGT	50(120V only) 100 300 600	120 or 277	12	MLV	in grade
TXE	60	120, 230, or 277	12	ELV	Needs Enclosure, 6ft working distance

Product Drawings

NOTE: Specification and dimensions subject to change without notice.





ZX16-H-SOi-JB





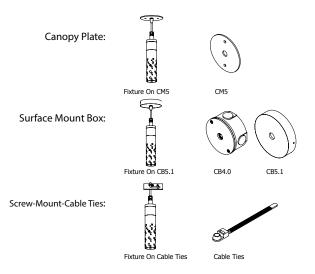


Photometry & Energy Data

All SORAA® MR16 GU5.3 base lamps can be used in this fixture. Please refer to SORAA® website: SORAA MR16 GU5-3

All SORAA® MR16 GU10 base lamps can be used in this fixture. Please refer to SORAA® website: <u>SORAA MR16 GU10</u>

Mounting Accessories



Notes